
# The Ultimate Guide to Homemade Hand Sanitizer: A Comprehensive Recipe and Safety Guide

In the wake of the COVID-19 pandemic, maintaining proper hand hygiene has become more important than ever before. While commercial hand sanitizers are readily available, many people are opting to make their own homemade versions using simple ingredients. This guide will provide you with a comprehensive recipe for homemade hand sanitizer, along with essential safety guidelines to ensure its effective and safe use.

#### **Homemade Hand Sanitizer Recipe**

The World Health Organization (WHO) recommends the following recipe for homemade hand sanitizer:



#### 5 Home Made Hand Sanitizer Recipe: Do it Yourself Homemade Medical Face Mask For Beginners

by James Diez

★ ★ ★ ★ ★ 4 out of 5 Language : English File size : 1707 KB Text-to-Speech : Enabled Screen Reader : Supported Enhanced typesetting: Enabled Word Wise : Enabled Print length : 9 pages Lending : Enabled



#### Ingredients:

- 70% isopropyl alcohol (rubbing alcohol) or 75% ethyl alcohol (ethanol)
- 3% hydrogen peroxide
- 97% glycerine or aloe vera gel
- Optional: Essential oils (tea tree oil, lavender oil, etc.)

#### Instructions:

- Combine the isopropyl alcohol or ethyl alcohol, hydrogen peroxide, and glycerine or aloe vera gel in a clean glass or plastic bottle.
- Add a few drops of essential oil, if desired.
- Shake well to combine all ingredients thoroughly.

#### **Safety Guidelines for Using Homemade Hand Sanitizer**

While homemade hand sanitizer can be an effective way to kill germs, it's important to use it safely and correctly. Here are some essential safety guidelines to follow:

- Use only high-quality ingredients: Ensure that the isopropyl alcohol or ethyl alcohol you use is at least 70% or 75% concentration, respectively. Use pure hydrogen peroxide and glycerine or aloe vera gel to avoid contamination.
- Follow the recipe carefully: Do not alter the proportions of the ingredients as it can affect the effectiveness of the sanitizer.
- Use sparingly: Apply only a pea-sized amount of sanitizer to your hands and rub thoroughly until dry.

- Avoid contact with eyes and mouth: The alcohol in the sanitizer can be irritating to the eyes and mucous membranes.
- Do not use on broken or irritated skin: Alcohol can further dry and irritate damaged skin.
- Store safely: Keep the homemade hand sanitizer in a cool, dark place away from children and pets. Avoid storing it in direct sunlight or near heat sources.

#### **Effectiveness of Homemade Hand Sanitizer**

Homemade hand sanitizer can be an effective way to kill germs on your hands when soap and water are not available. However, it's important to note that it may not be as effective as commercial hand sanitizers, which often contain additional ingredients such as emollients and fragrances.

The effectiveness of homemade hand sanitizer depends on the concentration of alcohol used. According to the WHO, a concentration of 70% or higher is necessary to kill most germs. Lower concentrations of alcohol may not be as effective.

#### **Benefits of Making Homemade Hand Sanitizer**


There are several benefits to making your own homemade hand sanitizer:

- Cost-effective: Homemade hand sanitizer is significantly cheaper than commercial products.
- Control over ingredients: You can choose the exact ingredients you want to use, including essential oils for added benefits.

 Reduced environmental impact: Homemade hand sanitizer can be made using reusable containers, reducing waste.

Homemade hand sanitizer can be an effective and cost-effective way to maintain proper hand hygiene when soap and water are not readily available. By following the recipe and safety guidelines outlined in this guide, you can create a safe and effective hand sanitizer for personal use.

Remember to always prioritize handwashing with soap and water whenever possible, as it is the most effective method of removing germs and preventing the spread of infection.




### 5 Home Made Hand Sanitizer Recipe: Do it Yourself Homemade Medical Face Mask For Beginners

by James Diez

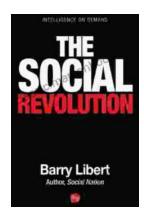
★ ★ ★ ★ ★ 4 out of 5 Language : English File size : 1707 KB Text-to-Speech : Enabled Screen Reader : Supported Enhanced typesetting: Enabled Word Wise : Enabled Print length : 9 pages Lending : Enabled





## Cello Alternativo: Exploring Contemporary Pizzicato Techniques for Expressive Interpretation

: Embracing the Avant-Garde Within the ever-evolving tapestry of musical expression, the cello has emerged as a vessel for innovation and experimentation. Cello...



## The Social Revolution: Barry Libert's Vision for a More Just and Equitable Society

In a world where inequality is rampant and the gap between the rich and the poor is growing wider, Barry Libert's call for a social revolution is...